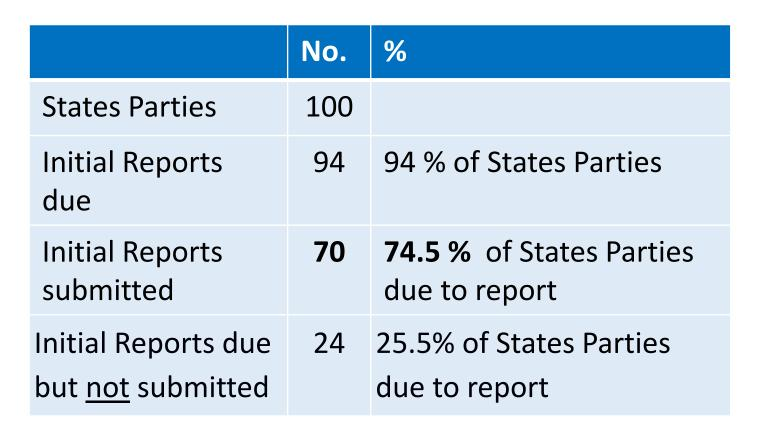


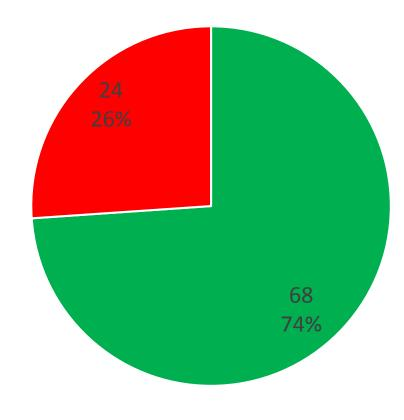
# **Arms Trade Treaty: Status of Reporting**

## **Initial reports**

#### **Global statistics**







# **Initial reports**Global statistics (cont.)

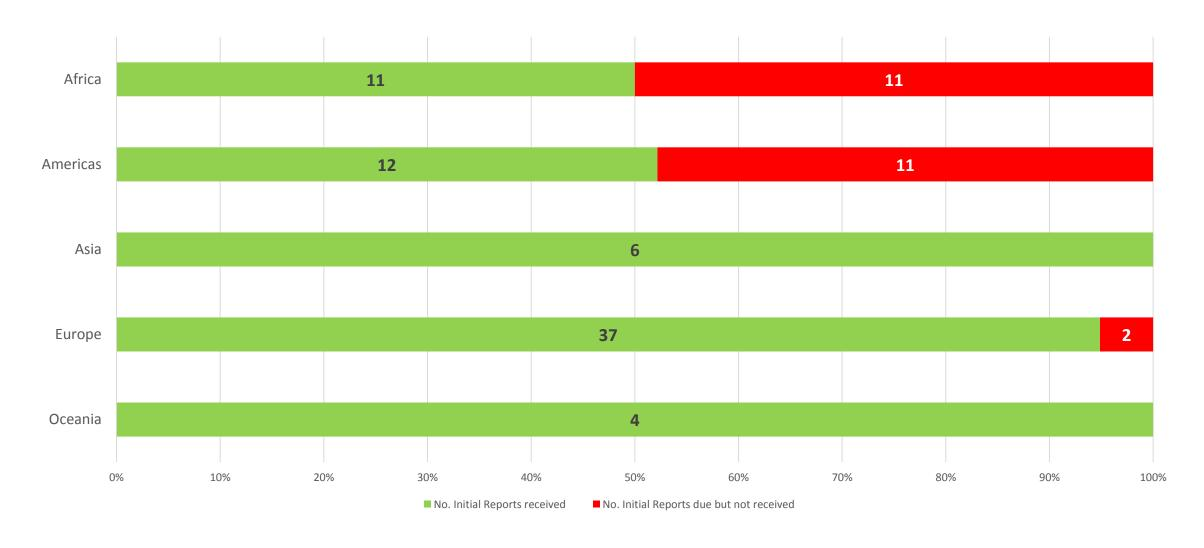


	No.	<b>%</b>
Initial Reports not made public	13	16% of Initial Reports submitted
Initial Reports submitted on time	40	57% of Initial Reports submitted
Format of reports	58	83% use CSP2 endorsed reporting template

### **Initial reports**

### **Regional statistics**





# **Annual reports**

# ARMS TRADE TREATY

### **Global statistics**

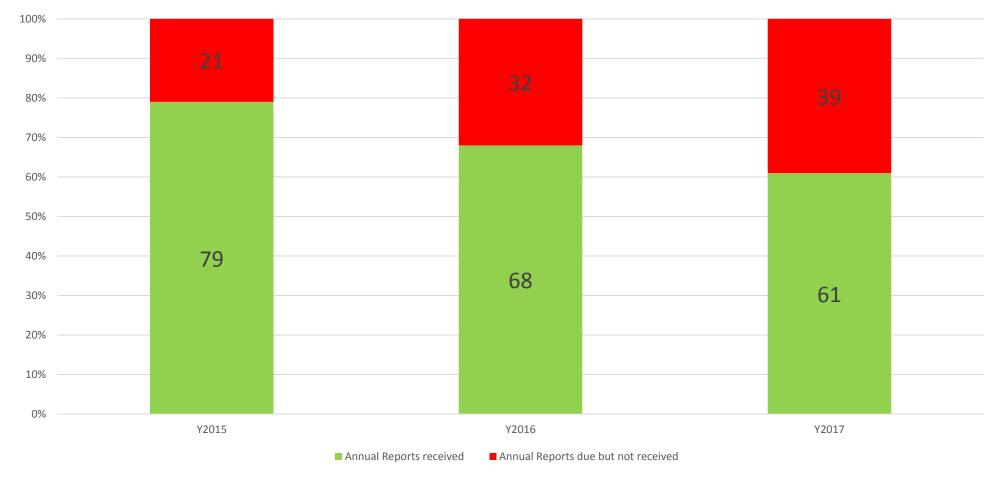
	2015		2016		2017	
	No.	%	No.	%	No.	%
Annual Reports due	61	65% of SPs	75	80% of SPs	89	94% of SPs
Annual Reports submitted (due + not due)		<b>79%</b> of reports due		<b>68%</b> of reports due	54	<b>61%</b> of reports due
Annual Reports <u>not</u> submitted	13	21% of reports due	24	32% of reports due	35	39% of reports due
Annual Reports not made public	1	2% of reports submitted	3	6% of reports submitted	4	7% of reports submitted
Annual Reports submitted on time	28	58% of 2015 reports due & submitted	31	63% of 2016 reports due & submitted	37	69% of 2017 reports due & submitted

## **Annual reports 2015-2017**



#### **Global statistics**

Overview of Annual Report submissions (by %)



## **Annual reports 2015-2017**

# ARMS TRADE TREATY

### **Regional statistics**

